

Implementing a Navigation Intervention in Differing Geographic Locations; **Implications for Scalability and Sustainability**

Patrick E. Timony^{1,2}, Alain P. Gauthier^{1,2}, Chloé Jutras^{1,2}, Nathalie Bourgoin^{1,2}, Darene Toal-Sullivan³, Andrea Perna³, Natacha Ndihokubwayo³, Claire Kendall⁴, Manon Lemonde⁵, Kamila Premji⁴, Denis Prud'homme^{4,6}, Simone Dahrouge ^{3,4}

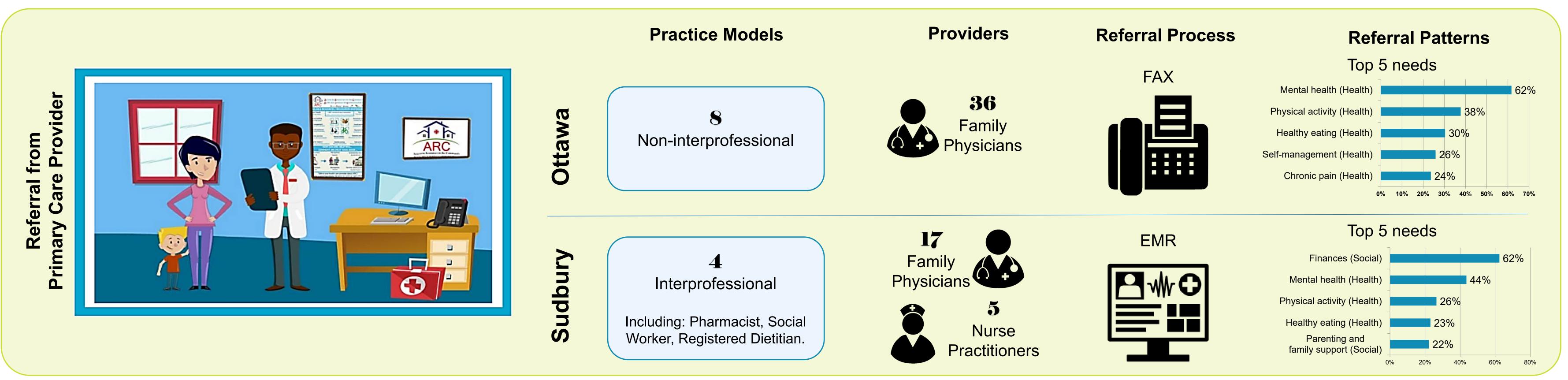
¹Centre for Rural and Northern Health Research, ²Laurentian University, ³Bruyère Research Institute, ⁴University of Ottawa, ⁵Ontario Tech University, ⁶Institut du Savoir Montfort

Context	Objective	Setting		
 Community-based health and social resources (CRs) can help patients achieve better health and well-being. However, patients with social vulnerabilities who could most benefit from such resources are least likely to utilize them. 	To explore differences in the implementation of the ARC intervention by geographic context and practice model, and to identify essential elements for future scalability and sustainability.	Region of Ontario	Ottawa (Eastern)	Sudbury (Northern)
		Population (2016)*	934,243	161,531
		Francophones*	17.3%	25.9%
 Intervention: A patient-centered navigation model integrated within primary care practices (PCPs) with the intention to improve equitable Access to Resources in the Community (ARC) for primary care patients. 		Fair/poor perceived health [‡]	6%	15.5%
		Low income [‡]	12.6%	13%
		Unemployed [‡]	7.2%	8.8%
		* Statistics Canada, Census Profile, 2017.; [‡] Public Health Ontario, Snapshots, 2019.		



THE ARC MODEL

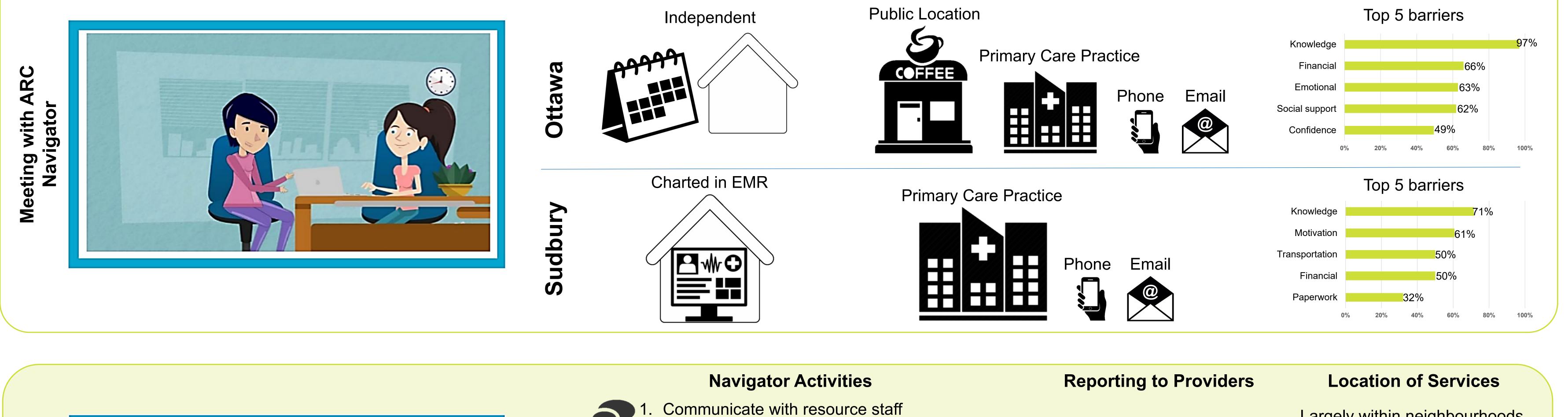


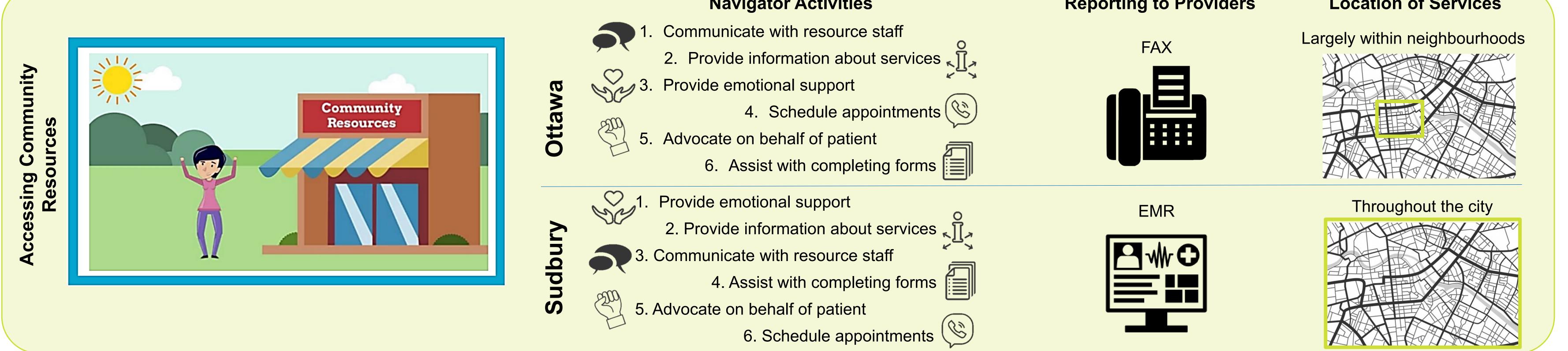


Navigation Scheduling

Meeting with Patients

Patients Access Barriers





Conclusion

Similarities and differences in the implementation of the navigation intervention in both geographic regions and in differing practice models will inform larger scale implementations and sustainability of the ARC navigator model in PCPs.

Key Message

Independent of regional differences and/or level of integration within PCPs, essential elements of the ARC navigation model include: 1. Providers identifying social and health needs and referring patients

- 2. ARC navigator meeting with patients in person to prioritize needs
- 3. ARC navigator helping patients overcome access barriers

Funding Agencies



